COVID-19 Snapshot

As of 10th November 2021 (data reported up to 7th November 2021)



Population 294,096



Total COVID-19 cases 37,278

Residents vaccinated with at least 1 dose

219,068

Residents vaccinated with 2nd dose 201,855

PCR test Positivity in the last 7 days

12.1%
direction of travel \$\square\$ -1.6%

Covid-19 cases in the last 7 days

1,397
direction of travel

-349

Residents vaccinated with at least 1 dose in last 7 days

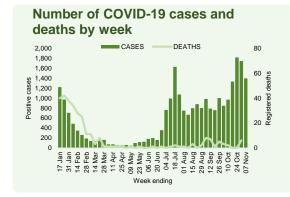
1,562
direction of travel ↑+386

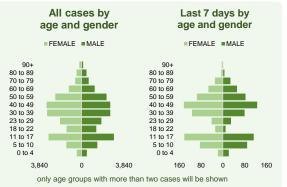
Residents vaccinated with 2nd dose in the last 7 days 264 direction of travel

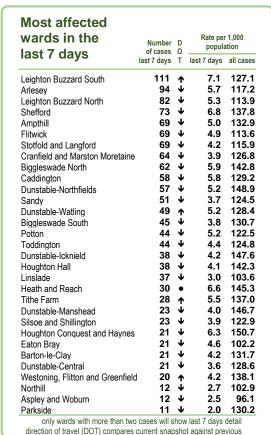
4.436

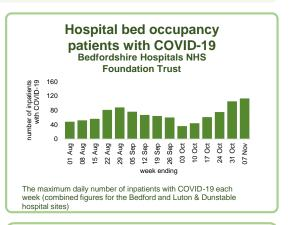
Direction of travel compares current snapshot against previous snapshot







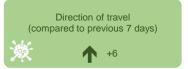




Number of weekly positive cases per 100,000 population Previous 7 day snapshot 25-Oct - 31-Oct 1-Nov - 7-Nov 475.0 Direction of travel 1-Nov - 7-Nov 475.0

Total deaths registered involving COVID-19 since 1st January 2020

Deaths registered involving COVID-19 23-Oct to 29-Oct



(current snapshot against previous snapshot)

Please note: numbers in recent days may rise, reflecting diagnostic and reporting turnaround time. All detail within this report is the latest data available prior to publishing (10/11/2021).

Week-to- week comparisons are based on the data available at the time each snapshot was published.

UPDATE: The vaccination uptake data source has been updated to report vaccinations relative to current reporting week, in line with national reporting.